

gossypium cotton

FREE pattern -This PDF version for download and print only - not commercial erika knight reproduction and resale.

YARN COLLECTION

FREE

A to Zzz Blanky

A little blanket to welcome baby, knitted in stocking/stockinette stitch with a garter stitch edge. A personalised letter (choose from A to Z from the chart provided) is worked in reverse stocking stitch in the centre of the blanket.

materials

erika knight gossypium cotton 100% cotton approx. 100m/109yds - 50g/13/4oz ball 6 balls

3.75mm/US 5 needles large eyed blunt tipped sewing needle

Note: Yarn amounts given are based on average requirements and are approximate.

measurements

approx. 50cm/19¾in wide x 70cm/27¾in long.

tension/gauge

21 sts and 29 rows to 10cm/4in meas over St st using 3.75mm/US 5 needles. Change needle size if necessary to ensure the correct tension.

abbreviations

[] work instructions within square brackets as many times as directed; () work instructions within round brackets for your chosen size; cm(s) centimetre(s); cont continue; foll follow(s)(ing); g gram(s); g st garter stitch - every row knit; K knit; m metre(s); P purl; rem remain(ing); rep repeat; RS right side; st(s) stitch(es); **St st** stocking/stockinette st; **WS** wrong side; yd yard(s)

make

Cast on 100 sts and work 7 rows g st. Cont in St st with g st edges as foll: Row 1 (RS): K.

Row 2: K5, P to last 5 sts, K5. Rep last 2 rows 39 times more, ending with RS facing for next row. Work your chosen letter from chart as foll: Next row: K38, row 1 of chart over next 24 sts, K to end of row.


Next row: K5, P33, row 2 of chart over next 24 sts, P33, K5.

This places the letter in the centre of the blanket. Cont to work from the chart, starting with row 3, working odd number rows from right to left and even number rows from left to right.

When you have finished the letter, work another 79 rows in St st with g st edges, ending with WS facing for next row. Work 7 rows a st. Cast/bind off.


finish

Weave in any ends. Gently steam on reverse.

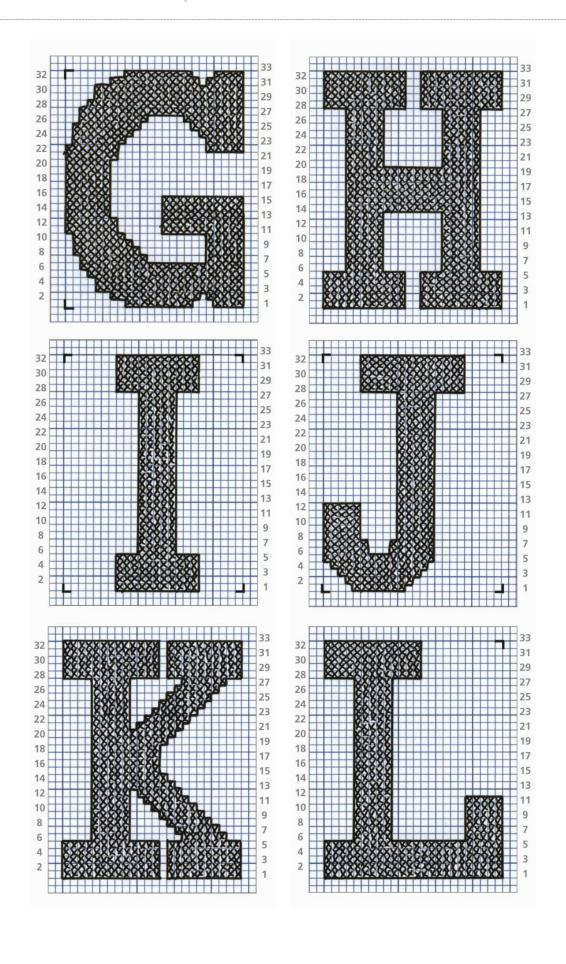


approx 50cm

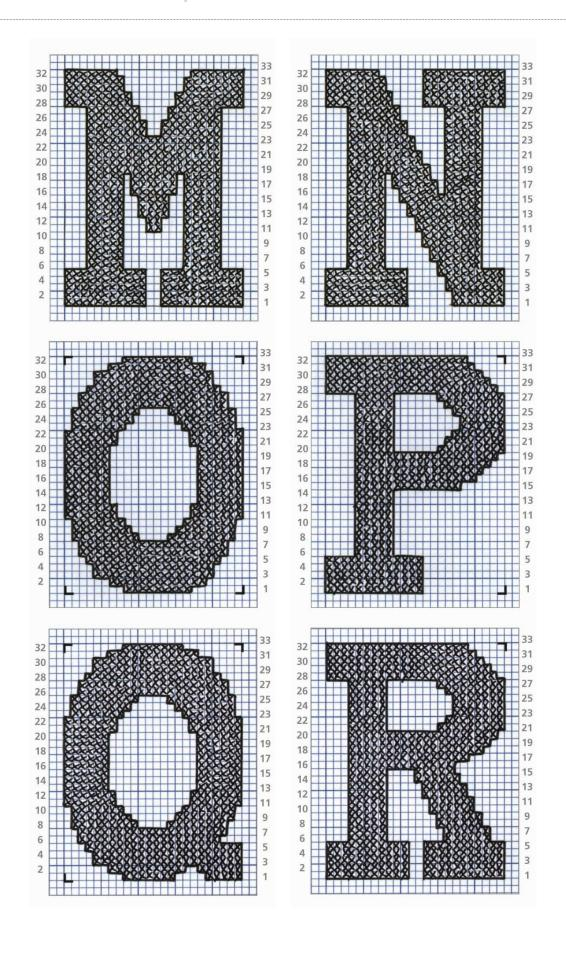
FREE pattern gossypium Cotton This PDF version for download and print only – not commercial reproduction and resale. PREE pattern – This PDF version for download erika knight yarn collection




FREE pattern gossypium Cotton This PDF version for download and print only – not commercial reproduction and resale. This PDF version for download erika knight yarn collection



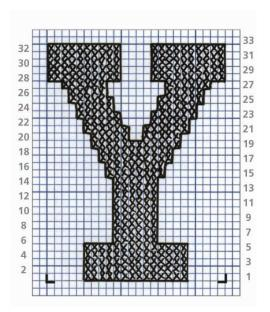
FREE pattern gossypium Cotton This PDF version for download and print only – not commercial reproduction and resale. FREE pattern – This PDF version for download erika knight YARN COLLECTION

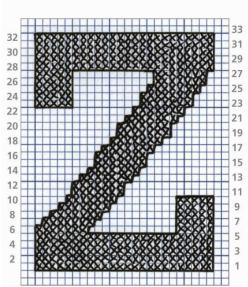


FREE pattern gossypium Cotton This PDF version for download and print only – not commercial reproduction and resale. This PDF version for download erika knight yarn collection



FREE pattern gossypium Cotton This PDF version for download and print only – not commercial reproduction and resale. FREE pattern – This PDF version for download erika knight YARN COLLECTION





you might also like...



Bubble & Squeak



Jammy & Dodger



Pop & Treacle



Crumpet



Muffin



Rhubarb & Waffle

free patterns available from www.erikaknight.co.uk



Curly Wurly FREE



Cottontail Rabbit FREE



A to Zzz Blanky FREE

follow @knightkraft on social media











Copyright © erika knight 2016 Stylist: Holly Bruce | Pattern checking: Sally Lee Printed and published in the UK.

These designs are copyright and must not be reproduced, re-sold or made for resale under any circumstances.

www.erikaknight.co.uk